

# Washington Economic Development Committee Tues, Dec 11, 2018, 9:30AM Town Hall Conference Room

#### Agenda:

- > Washington by the Numbers Employment & Jobs Wayne Hileman
  Part 2 of a review of the current state of Washington as seen thru the Numbers covered Jobs and
  Employment. See below for highlights.
- > Washington Senior Services Organizing a Conversation on Aging Update
  Dan Sherr reviewed the next in the assessment of Washington adult population trends, needs and available adult services. The plan is to organize and conduct a Conversation with the Community of the changing needs of the adult population in mid-April 2019. Publish the results to the community by end of June 2019. See Below for highlights.
- > Washington Sustainability Initiative Jay Hubelbank
  Jay Hubelbank reviewed Sustainable CT and outlined Washington's participation in the state-wide
  program coordinated by Connecticut Conference of Municipalities (CCM). Sustainability is composed
  of three pillars: economic, environmental and social. See below for highlights.
- > ExploreWashingtonCT Update

Dan Sherr and Howard Rosenfeld reviewed their planning conversations with SandorMax for 2018 – 2019 which shifted media management from launch to ongoing programming. See below for the highlights.

- > Mid-year Review See in Economic Development in WashingtonCT.org.
- > Bee Brook Park Update

  Dan Sherr briefed the WEDC on an end of year approach to the Booth's of

Dan Sherr briefed the WEDC on an end of year approach to the Booth's on Bee Brook Park. See the highlights below.

## Quick Hit – Largest Employers

(based on size of payroll - 2016)

#### WASHINGTON

## • Region 12

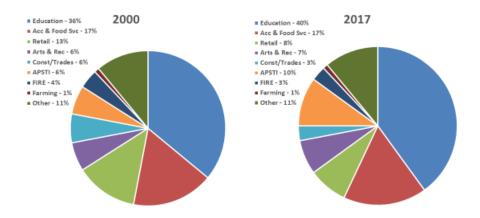
- Glenholme School
- The Gunnery
- Mayflower Grace
- Rumsey Hall

#### CONNECTICUT

- · State of CT
- UTC
- Yale-NH Health
- Hartford Health
- · Yale University

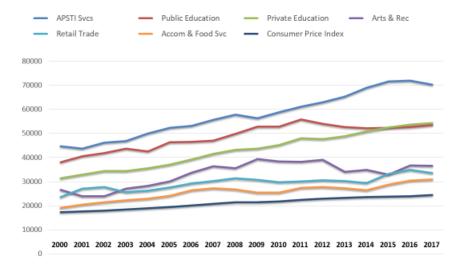
Source: CT Dept of Labor / Forbes

### Washington CT: Payroll Jobs by Sector



- · APSTI: Administrative, Professional, Scientific, Technical, and Information Services
- FIRE: Finance, Insurance and Real Estate Services
- · Education includes R12, Glenholme, Gunnery, Rumsey, Montessori, and All-Star

## Washington CT: Average Personal Income by Sector 2000-2017 – Selected Sectors



## Self-Employment in Washington

- 2?% of Working-Age Population
  - CERC 27%

ACS - 20%

• State - 10%

State - 8%

~23%

- Top Sectors
  - Construction / Skilled Trades
  - · Financial Svcs / Real Estate
  - · Arts & Recreation
  - Retail Svcs



#### **Washington Adult Services**

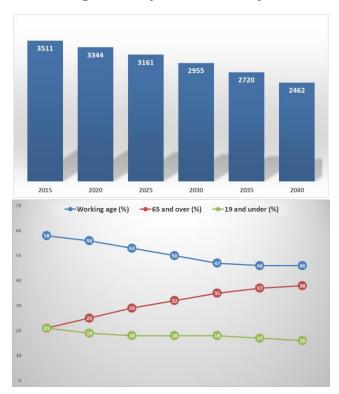
#### Let's Talk About It

**Issue** - By 2015, 1 in 3 of the Washington population will be 65 and older. Are we ready? Let's Talk About It.

- > Needs, current services and programs with 5 -10- 15-year projections
- > Gaps
- > Possible solutions
- > Where next?

**Proposal** – organize and conduct a Conversation with the Community of the changing needs of the adult population in mid-April 2019. Publish the results to the community by end of June 2019.

## **Washington Population Projections**



#### **Process**

Key Dates	Process	
End of January	> Set the timeline	
	> Recruit an Adhoc Committee	
February	> Launch meeting	
	> Set meeting agenda and schedule	

March	> Plan the Conversation	
	> Recruit Conversation Facilitators (table	
	leaders)	
	> Location, layout & catering	
	> Finalize Conversation process(es)	
	> Communications – Spread the Word	
Early April	> Facilitator training	
April 15 <sup>th</sup> /Tax Day	> Conduct the Conversation	
End of June	> Summarize and publish the Results	

#### **Issues for Adult Services (Preliminary)**

- 1 Keeping adults connected to information and resources (internet and phone)
- 2 Transportation as needed and affordable
- 3 Housing
- 4 Health & Well-being health, fitness, nutrition, mental
- 5 Home services chores and maintenance
- 6 Social & Civic Engagement places, programs and opportunities
- 7 Outreach delivering service to homebound adults
- 8 Physical Assets safe places outdoors

#### Sustainability CT – Local Actions – Statewide Impact

**Sustainability** focuses on meeting the needs of the present without compromising the ability of future generations to meet their needs. The concept of **sustainability** is composed of three pillars: economic, environmental and social.

#### Mission

To provide municipalities with a menu of coordinated, voluntary actions, to continually become more sustainable; to provide resources and tools to assist municipalities in implementing sustainability actions and advancing their programs for the benefit of all residents; and to certify and recognize municipalities for their ongoing sustainability achievements.

#### Overview

Sustainable CT is a voluntary certification program to recognize thriving and resilient Connecticut municipalities. An independently funded, grassroots, municipal effort, Sustainable CT provides a wide-ranging menu of best practices. Municipalities choose Sustainable CT actions, implement them, and earn points toward certification.

Sustainable CT also provides opportunities for grant funding to help communities promote economic well-being and enhance equity, all while respecting the finite capacity of the natural environment. The program is designed to support all Connecticut municipalities, regardless of

size, geography or resources. Sustainable CT empowers municipalities to create high collective impact for current and future residents.

Categories of Actions Municipalities can work on:

- 1. Thriving Local Economies
- 2. Well-Stewarded Land and Natural Resources
- 3. Vibrant and Creative Cultural Ecosystems
- 4. Dynamic and Resilient Planning
- 5. Clean and Diverse Transportation Systems and Choices
- 6. Efficient Physical Infrastructure and Operations
- 7. Strategic and Inclusive Public Services
- 8. Healthy, Efficient and Diverse Housing
- 9. Inclusive and Equitable Community Impacts

For more detailed information about SustainableCT, go to the website: www.sustainablect.org



#### ExploreWashingtonCT.com

Performance Metrics					
Feb – Sept 2018					
	Feb 2018	Sept 2018	% Change		
Users	1023	2347	129%		
Sessions	1348	2905	115		

Traffic by State						
	Users	% of Users Total	Sessions	% of Sessions		
				Total		
National Total	14,104		19,832			
CT	7795	55%	11802	60%		
NY	2518	18	3344	17		
Ma	721	5	927	5		





Daniel Sherr <ddsherr@yahoo.com> Today at 1:13 PM To Lauren Booth Mark Booth

CC Dense Arturi Mark Lyon Lori Paradis Brant Michelle Gorra

Many, many thanks for your remarkable continuing support of Bee Brook, a/k/a Booth, Park. It is emerging with your imagination and commitment as a Washington Art's & Culture mile-marker.

Several notions are on our minds and a chat would clarify them for the Washington Economic Development Committee.

- > Are you open to continuing the Washington Lease through the end of 2019? Again thanks for 2018?
- > The "picnic room" has already produced appreciative comments. How might that sense of Park be further enhanced. The reset of the mural has strongly indicated a commitment to Art in the Park. Could it be expanded to include sculpture, perhaps in the lawn right behind the picnic-room.
- > A member of our community, Michelle Gorra, brought an idea forward for the use of park with it's very particular characteristic and the Town's location. A Park and Ride for serious bicyclists. It is a protected parking and gathering area, located on a major state highway with relatively flat access to Steep Rock in one direction and Lake Waramaug in the other,...and off-road marked bike trails nearby in the Steep Rock Preserves.

The WEDC has spoken to serious rider groups and they have been very encouraging including the potential for major touring events. Importantly, it would also bring younger, affluent, environmentally aware people to Washington. Some additional facilities would enhance the Park and Ride such as toilet and water. Give it some thought.

Happy Holidays and again many thanks for your on-going engagement.